

SKILLUP® NEW JERSEY


METRIX LEARNING®

A New York Wired for Education solution



AGENDA

- Metrix Learning® What is it/Features
- Benefits for Customers
- System Requirements
- System Walk Through
- Best Practices
- Customer Access
- Help/Support
- Questions/Reactions




WHAT IS METRIX LEARNING®?

Metrix Learning is an online learning platform designed to help people upgrade existing skills or learn new skills. The self-paced courses are accessible 24/7 from any computer with internet access.



METRIX LEARNING® FEATURES

- Virtual Registration
- 6000+ courses (multilingual options) provided by Skillsoft
 - Soft skills
 - IT
 - Business
- 10 career pathways, 200 indemand occupations
- 100+ industry certification prep tracks
- Integrated Indeed.com job search





BENEFITS FOR CUSTOMERS

- Unlimited access to over 6,000 courses for 6 months
- Free there is no cost to take any of the courses
- Flexible Courses are available 24/7
- Acquire and/or upgrade skills that employers want
- Access to recognized industry certification courses
- Career Pathways explore in demand occupations with skill gap analysis
- Technical support available via email Mon Fri



SKILLUP® NEW JERSEY ACTIVITY - MARCH 22ND TO MAY 26TH

Metrix Registrations	7736
NJ Portal	5971
WDBs	1765
Selected Pathways	1296
Courses Launched	6562
Completions	4136
Hours	4664

SYSTEM REQUIREMENTS





BASIC COMPUTER REQUIREMENTS

- High-speed internet access
- Updated web browser (e.g. Google Chrome, Safari, Windows Edge)
- Allow pop-up windows



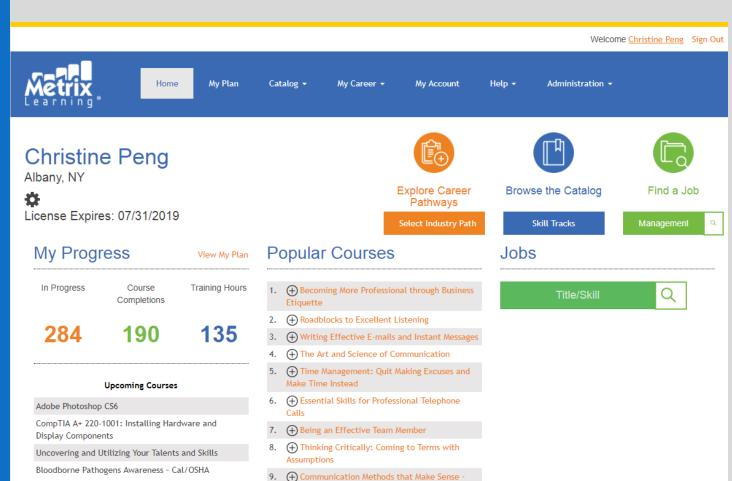


MOBILE REQUIREMENTS & RECOMMENDATIONS

- Tablets recommended
- Browser: Chrome or default on Androids, Safari on iPads
- Screen size: larger screens are best
- Not all courses are mobile-compatible



SYSTEM WALKTHROUGH





Staff Access

- Get to know the course catalog and Career Pathways tool
 - Take a course or 2
 - Take the self assessment and explore Career Pathways

Career Pathways

- Encourage customers to explore Industries and In Demand Occupations with Career Pathways
 - Identify skill gaps and creates a learning plan to mitigate skill gaps
 - Great tool for ISY/OSY, WorkFirst, DW identifying transferrable skills

Skill Tracks – Digital Badges

- Identify skill tracks for specific programs/groups
 - OSY/ISY
 - Summer Youth
 - WorkFirst
 - Pre-qualification for ITAs
 - Custom tracks can be created for programs/groups
- Digital badges are earned after completing/passing all courses within the Skill Track
 - Examples include: Personal skills, Workplace skills, Digital skills, Job Search skills

Industry Certifications

- For customers ready for the next level 130+ industry certifications are available to prep for
 - Current ETPL list

Metrix ETPL Courses

- CompTIA A+ Part 1
- CompTIA A+ Part 2
- CompTIA Network+ Certification
- CompTIA Security+
- Microsoft Office Specialist Word 2016
- Microsoft Office Specialist Excel 2016
- Six Sigma Green Belt
- Six Sigma Black Belt
- Cisco Interconnecting Cisco Network Devices CCNA Part 1
- Cisco Interconnecting Cisco Network Devices CCNA Part 2
- Certified Associate in Project Management (CAPM)
- Project Management Professional (PMP)
- QuickBooks Certified User 2017

Hiring Events/Job Developers/Business Services

 Talent Bank - Identify Metrix customers, completing courses in specific skills/industries to participate in hiring events/fill local job openings


Outreach – Customers need to know SkillUp NJ exists

- Promote on website, social media, targeted email blasts
- In center promotion fliers/brochures
- Provide SkillUp NJ orientation sessions in person/virtually
- Incorporate into other workshops where appropriate new member orientations, RESEA sessions
- Identify staff person(s) as 'Metrix Champion' by program and/or industry



CUSTOMER ACCESS – ONLINE REGISTRATION

- New Customers select 'Click Here to Sign Up for Metrix Learning'
- Complete a brief online registration form
- Account is active for 180 days (6 months) from date or registration
- Training is accessible 24/7
- No limit on the number of courses a customer can complete
- Customers are assigned to WDB by zip code





CUSTOMER ACCESS – ONLINE REGISTRATION

Area	Website
Cumberland	Cumberlandnj.metrixlearning.com
Greater Raritan	Thegrwdb.metrixlearning.com
Mercer	Mercer.skillupamerica.org
Monmouth	Sdmonmouthnj.metrixlearning.com
Newark	Nwdb.metrixlearning.com
Passaic	Sdpassaicnj.metrixlearning.com
All Other Areas	Nj.metrixlearning.com



HELP/SUPPORT - TUTORIALS

 Customers needing technical support, can visit the Help tab to troubleshoot

 The Tutorials page provides helpful How-To videos on using Metrix

Tutorials

Please select from the Tutorials listed below. Each Tutorial is designed to provide you with a complete demonstration of how to use a specific feature of Metrix Learning. For additional assistance please check the Metrix Learning Support page or our Frequently Asked Questions.

Getting Started

- Getting Started
- Getting Started (Chinese)
- · Getting Started (Spanish)
- · Career Pathways Tutorial
- Administration
- Self Directed Administrator Tutorial

For Administrators

- Create New Group
- · Creating a New User
- Reports
- Dashboard

For Employers

Employer Dashboard Tutorial

For Job Seekers

- Getting Started
- Career Exploration Tools
- Choosing Courses



HELP/SUPPORT – SUPPORT TICKETS

- If additional assistance is needed customers can click Create a New Support Ticket to reach Metrix Learning support
- Support staff is available Monday
 - Friday 9am-5pm EST

Metrix Support

User Support Area

Are you having trouble with using the Metrix Learning system? We have all of the answers to your questions.



Did you view our Tutorials?

We have helpful How-To videos on how to use Metrix, such as getting started and adding courses.

View the Tutorials



Have you checked our Knowledgebase?

It contains common problems users encounter and detailed steps for solving the problems. Some common issues include launching courses and course scores.

View the Knowledgebase



Is your problem is not listed or still not resolved?

Support staff is available: Monday - Friday 9am-5pm Eastern Time We will respond within 1-2 business days.

Create a New Support Ticket
View My Open Tickets
View My Closed Tickets



HELP/SUPPORT - FAQ

- FAQ page, there is a knowledgebase of solutions to common problems
- Detailed steps are provided

Help - Frequently Asked Questions

Getting Started with Metrix Learning

What should I do first?

If you are new to Metrix Learning, you can view this Getting Started Tutorial Video which will help orient you to all of the tools available.

If you are Metrix Learning Administrator, view the Administrator Tutorial video.

How do I add a course to My Plan?

To add a course or assessment to your My Plan, select either "Browse the Catalog" from the left hand side navigation panel or select "Catalog -> Alphabetically" from the navigation panel located across the top of your screen. The Catalog, in its entirety, will be listed. Use the Keyword Search box if you have a specific course or skill upgrade in mind (Excel, Word 2007). For a description of the course and an estimated length of time, select the (+) located to the left of the Course Title. To add a course to your plan, select the "add to my plan" button located to the right of the course title.

To view the Catalog Categorically, select "Catalog -> Categorically" from the navigation panel located across the top of your screen. Click on the plus sign (+) or folder icon to expand each group of learning activities. Courses are grouped by specific Curriculum clusters and Certifications, which are a predefined series of courses that serve as 'prep' for specialty certifications. To add a course to your plan, select the course title.

How do I launch a course from My Plan?

To launch a course from My Plan, select either "View My Activities" from the left hand side navigation panel or select "My Plan -> View My Plan" from the navigation panel located across the top of your screen. From the "My Plan - Scheduled Activities" screen, you can launch a course by either selecting the 'Launch Activity' icon, green arrow located to the right of the course title, or by clicking the course title and selecting "Launch Learning Object" from the Tasks Menu located on the right side of the screen.



HELP/SUPPORT-EMAIL

- Assistance via email:
 - Lost Passwords/Usernames
 - Technical Questions
 - Site Navigation
 - Weekly Q&A Sessions available to all customers

Customer Service: njsupport@metrixlearning.com



QUESTIONS/REACTIONS

Please contact us for a Metrix Learning license

Karol Gardner karolwg@etiworks.com

Christine Peng
Christine.peng@metrixlearning.com

Thank you for your time!